

# DP TEM<sub>00</sub> Series

# Diode Pulse Pumped DP TEM<sub>00</sub> Series Q-Switched Lasers

The DP Series offers two configurations,  $TEM_{00}$  and multi-mode, both delivering 2X to 10X higher efficiency and up to 10X the repetition rate of competing products. With repetition rates up to 1kHz and high efficiency reducing heat generation, these lasers enable broader applications and simpler thermal management in air-cooled systems.

The DP TEM $_{00}$  Series provides up to 50mJ/pulse at 100Hz, 20mJ/pulse at 1kHz, all in TEM $_{00}$  mode with pulse widths of 6ns to 12ns. Available in IR wavelengths (1064nm/1030nm) and harmonics (GRN, UV, DUV), it offers three cooling options: no-fan, fan-cooled with optional water-cooling, and water- or radiator-cooled, ensuring flexibility for varying thermal requirements.



## **APPLICATIONS**

- Material Processing: Marking, scribing, grooving
- Ion generation, atomic excitation, and quantum physics.
- LCD/LED/OLED panel repair systems.
- LIBS and advanced spectroscopy systems.
- Non-Destructive Testing: Incorporates laser ultrasonics, acoustic microscopy, and photoacoustic.
- Thin Film Technology: Specializes in pulsed laser deposition (PLD).
- OPO Pumping: Supports optical parametric oscillator systems.

## **FEATURES**

- Up to ~50mJ Pulse Energy at 100Hz
- True TEM<sub>00</sub> Output
- Short Pulse Widths
- Air-cooled with Radiator Cooled Option
- Robust & Compact Form Factor
- Dynamic Power Control PWC
- Optional Low Jitter operation w/ short-shot energy control [<1ns]</li>
- Power Monitoring and Self-Calibration



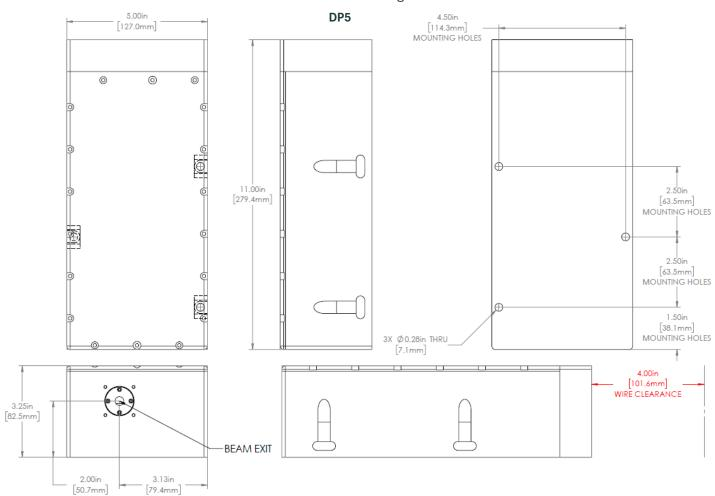
Specifications – <b>DP TEM</b> <sub>0</sub>	Series				1					
		DP5	DP20	DP50	DP1k-5	DP1k-10	DP1k-20			
Wavelengths <sup>†</sup>		1064nm, 532nm, 355nm, 266nm <sup>1</sup>	1053nm, 527nm, 351nm, 263nm	1030nm, 515nm, 343nm, 257nm <sup>1</sup>	1064nm	064nm, 532nm, 355nm, 266nm¹				
Max Pulse Energy <sup>2,4</sup>	IR	2.5mJ*	20mJ	50mJ	5mJ	10mJ*	20mJ			
	GRN	1.5mJ*	10mJ	25mJ*	3mJ	5mJ*	10mJ			
	UV	1mJ*	5mJ	15mJ*	2mJ	3mJ*	5mJ*			
	DUV	.15mJ*	1mJ	2.5mJ*	.3mJ*	.5mJ*	1mJ*			
Pulse Width Range <sup>3</sup>				~6-1	l0 ns	•				
Pulse repetition rate		Sir	ngle shot to 100	Hz	Single shot to 1 kHz					
Pulse-to-pulse stability		<3% rms								
Long-term power stability		<3% rms								
Beam spatial mode <sup>5</sup> & M <sup>2</sup>		TEM <sub>00</sub> - M <sup>2</sup> < 1.5								
Beam divergence (nominal)		<2 mrad								
Beam diameter at exit (nominal) <sup>5</sup>		1 mm – 2.5mm								
Beam roundness		~90%								
Beam pointing stability		<25 µrad								
Polarization ratio (IR) <sup>8</sup>		Vertical; >100:1								
	Operational Specifications and Characteristics									
Interface		RS232, Ethernet, Software GUI, External TTL Triggering								
Warm-up time		< 5 minutes from standby, <10 minutes from cold start								
Electrical requirement		15 V DC, 7A	5 V DC, 7A 24V DC, 3A 32V DC, 11A							
Line frequency		50-60 Hz								
Power consumption		~10W	~50W	~150W	~50W	~100W	~200W			
Dimensions <sup>7</sup>		11 x 5 x 3.25 in 12.5 x 6.75 x 3.88in								
Weight		~10 lbs								
			Environmental Requirements							
Ambient temperature		Ambient 15°C to 30°C (59°F to 86°F) Operating Range								
		Relative humidity 0% to 80% max, non-condensing								
Storage conditions		-10°C to 40°C; sea level to 12000 m								
		0% to 80% relative Humidity, non-condensing								
Cooling system		Passively Cooled	Air-Cooled Rad-Cooled <sup>6</sup>							

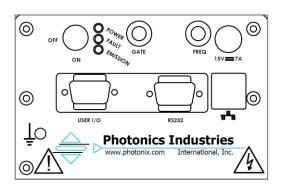
[1] For DUV 257 nm, 263 nm, or 266 nm outputs, please contact us. [2] Air-cooling or Rad cooling™ systems can be used for laser head heat removal based on pulse energy. [3] Pulse width is model and configuration dependent. [4] Pulse energy efficiency varies with multi-wavelength output options. [5] Values are wavelength and model dependent. [6] Rad cooling™ isolates vibrational noise (low dB) while effectively removing heat. [7] DP Series Lasers are all-in-one (AIO) with back-panel connections for operation and control. [†] For multi-wavelength output options, please contact us. [8] Polarizations vary for blended options. [\*] Preliminary specification

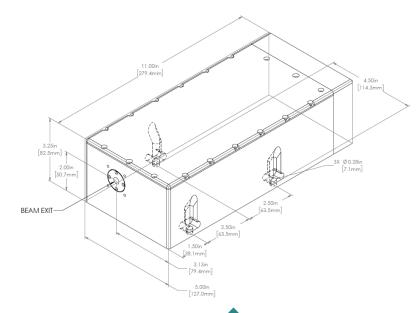
Options:										
Multi-wavelength	[IR/GRN], [GRN/DUV], [IR/GRN/UV] OR [IR/GRN/UV]									
Blended	All wavelengths come out of single exit port									
Blended/Selectable	A single exit port can emit one, two, or three blended wavelengths, selectable via the software GUI.									
Selectable	Each Individual wavelength is isolated and user-selectable via the software GUI									
Format	DP	-	[Model]	-	[Power Level]	-	[xxx]			



# **Dimensional Drawings**









improve the design and specification of our products. The information provided is non-binding.

© 2025 Photonics Industries International, Inc.

Headquarters: 1800 Ocean Ave, Ronkonkoma, New York 11779, United States

For more information www.photonix.com

Photonics Industries International Inc. is the pioneer of intracavity harmonic lasers and is at the forefront of developing, manufacturing, and marketing a wide range of nanosecond, sub-nanosecond, picosecond, and femtosecond lasers for the industrial, scientific, defense and medical industries.

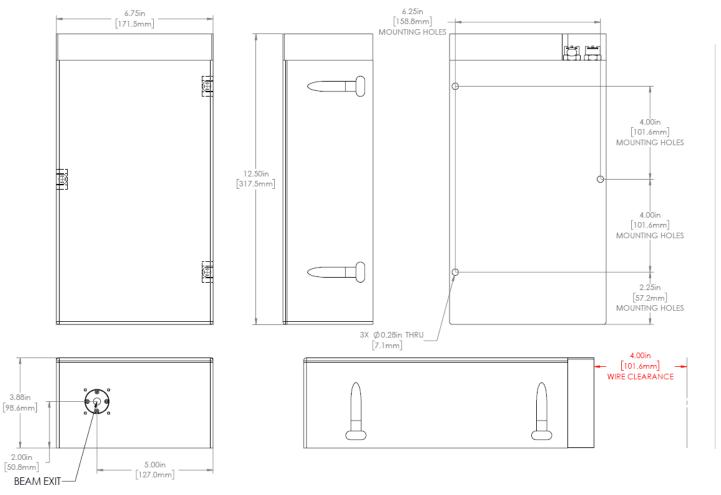


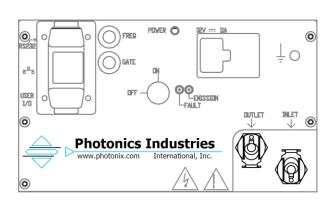
**Photonics Industries** 

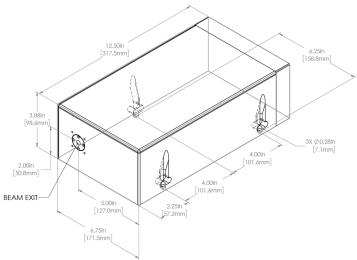
International, Inc.



# Dimensional Drawings **DP1k**, **DP50**









Our ongoing policy is to improve the design and specification of our products. The information provided is non-binding.

© 2025 Photonics Industries International, Inc.



Headquarters: 1800 Ocean Ave, Ronkonkoma, New York 11779, United States





### **DP Series**

# **Dimensional Drawings** DP20 [158.8mm] MOUNTING HOLES [171.5mm] 3X Ø0.28in THRU [7.1mm] Œ 4.00in [101.6mm] MOUNTING HOLES 12.50in 12.50in 12.50in [317.5mm] [317.5mm] [101.6mm] MOUNTING HOLES [57.2mm] MOUNTING HOLES 4.00in 101.6mm 76.2mm WIRE CLEARANCE RECOMMENDED AIR CLEARNACE [98.6mm] 5.00in 2 00in [127.0mm] 50.8mm -BEAM EXIT 12.50in 0 0 = 1111111111 111111 4.00in [101.6mm] **Photonics Industries** 2.00in [50.8mm] www.photonix.com International, Inc. BEAM EXIT (0) 0



Our ongoing policy is to improve the design and specification of our products. The information provided is non-binding.

© 2025 Photonics Industries International, Inc.



Headquarters: 1800 Ocean Ave, Ronkonkoma, New York 11779, United States



# 光と人をつなぐ

# Rayture Systems



レイチャーシステムズ株式会社

〒160-0006 東京都新宿区舟町7 ロクサンビル7 F

TEL: 03-3351-0717 FAX: 03-3351-6771

URL : http://www.rayture-sys.co.jp

E-mail: laser@rayture-sys.co.jp